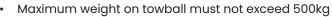

PRODUCT SPECIFICATION SHEET


2.0 Tonne Hook & Tow Jib Attachments

This 2000kg hook & tow jib is suitable for most forklifts and is a simple slip-on attachment with safety chain and swivel hook as pictured. Available in 2 versions (Tow Jib) and (Hook Jib):

- Safe Working Load: 2000kg at 1160mm load centre
- · Finish: Zinc plated







Code	Details	SWL (kg)	Fork Pocket Size (mm)	Fork Pocket Centres (mm)	Fork Pocket Length (mm)	Unit Weight (kg)
TR2429	2.0 Tonne Hook Jib	2000	140x65	250	1220	45
TR2430	2.0 Tonne Hook & Tow Jib	2000	140x65	250	1220	45